









AN OPEN INVITATION

Divi delivers on all the positives of a 2" panel-based open plan, with remarkable flexibility and simplicity. There's a Divi solution for practically every workspace need, making it the smart, scalable answer for individual and teams across your organization. Linear trim offers a streamlined aesthetic for cohesive design detail.



A MORE ENLIGHTENED OPEN PLAN

Support your company's unique needs and personalize your interior with an inspiring menu of options.

Divi now offers linear trim so you can create a streamlined aesthetic. The trim allows you to blend monolithic, segmented, glass and stack panels to support a variety of workstyles – from highly collaborative to virtually distraction-free. Upmounted storage and frameless glass increase privacy while freely brining daylight into the space.

 $^{-04}$

WORKSTATIONS THAT WORK EVERYWHERE & CHANGE WITH EASE

In addition to far-reaching height and panel options,
Divi provides tremendous planning flexibility. An innovative
universal hinge allows you to create 90-, 120- and 135-degree
configurations using a single platform, changing the look, feel
and function of workstations to reflect the character and purpose
of each space. Divi installs quickly, and you'll appreciate how
easily your future workstation moves, adds and changes will be.





DIVIDE SPACE AND SUPPORT WORK AT ANY HEIGHT

Divi is designed to readily accommodate heightadjustable tables, giving users greater flexibility in choosing and changing postures throughout the day. Incorporate convenient Calibrate® Series pull-out storage to help delineate personal space while placing files and materials within easy reach.







EVERYONE GETS ALONG WONDERFULLY WITH DIVI

No one has ever accused Divi of being socially awkward. That's because it's based on a standard 2" panel system and scaled to match other AIS products. Divi easily forms the foundation of a unified yet varied workplace. Combine Divi with our Calibrate® Series laminate storage and Day-to-Day® tables to bring greater function and warmth to workstations—or give leadership offices greater prominence.



UNMATCHED QUALITY AND VALUE

From simple installation and a flexible platform that makes it easy to change direction as needed, to exceptional durability and generous raceways for your power, data or communications, Divi is designed to grow with you.

Plus, it's a system you can feel good about. Made with recycled material and using an environmentally friendly manufacturing process, Divi is also one of the most affordable system solutions in the industry.

MATERIALS & FINISHES

Laminates



Absolute Acajou



Brazilwood



Dark Rum Cherry



Grey Elm





Midwest Maple



Phantom Pearl



True White



Field Elm



Corporate Walnut





Leave Likatre

Maritime Dune

Phantom Ecru



Looks Likatre








Trytoo Savatre



*Laminates can be applied to worksurfaces and panels.

Paints









*Divi Base Finishes

Medium Tone*

Worksurfaces

Many different worksurfaces are available.







Extended Curvilinear



Rectangular

Rectilinear Corner

AIS has many panel fabrics available to choose from or apply a COM. Visit ais-inc.com to learn more. Finish samples may be requested to assist with specification. Please visit ais-inc.com or contact your AIS representative.

EXPLORE THE OFFERING



Hard Surface Fabric Panels Tackable Fabric Panels Powered or Non-Powered



Fabric Insert Panels Laminate Insert Panels Powered or Non-Powered



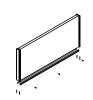
Quarter Glass Panels Powered or Non-Powered



Half Glass Panels Powered or Non-Powered



Air Flow / Wall Access Panels Powered or Non-Powered



Fabric Stack-On Kits for **Panels**



Glass Stack-On Kits for Panels



ADA Door Panels, With or Without Glass, Left or Right Hand, Without Glass Left Hand Door Shown



Sliding Privacy Screen



Fabric Inserts



Laminate Inserts



Embossed Steel Inserts



Duplex Outlets



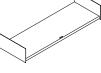
USB Outlets



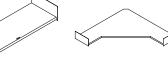
Data Kits



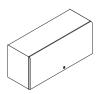
Chicago Hardwire Junction Box



Mid-Height Shelf Units



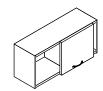
Mid-Height Corner Shelf Unit



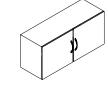
Metal Type C Flipper Door Unit, Metal/Fabric or Laminate Front, Metal/ Fabric Door Front Shown



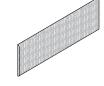
Metal Type D Flipper Door Unit



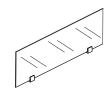
Sliding Door Unit, Metal/ Fabric or Laminate Front, Metal/Fabric Door Front Shown



Cabinet Door Unit, Metal/ Fabric or Laminate Front. Metal/Fabric Door Front







Frameless Upmount. Glass Screens



Recessed Frameless. Glass Screens (Available with Divi Linear)



White Board w/ Marker Tray, Framed or Frameless, Framed White Board Shown





Spine Single



End Double



QUALITY & DETAILS



Divi Linear Trim



O-Leg



Tapered Leg



Calibrate® Series storage integrates effortlessly with Divi



Divi Linear Raceway Corner Shroud



N-Leg



A-Leg



Specify Calibrate® Series storage on feet, for a lighter look and feel

The Divi system offers many choices, ensuring workstations can meet the unique needs of users. Whether it's a variety of worksurface supports or integration with our Calibrate® Series laminate solutions, it's easy to design highly functional, highly personal work environments with Divi. Divi Linear trim can be retrofitted onto existing customer applications with Divi topcaps, endcaps and shrouds.



Rectangular Pull



L-Pull



Reverse Knife Edge



Convenient Power/Data Access



Loop Pull



Bar Pull



User-Friendly Pull-Out Storage



Gallery Panels

18



